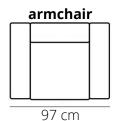
MATISSE

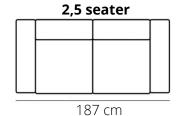


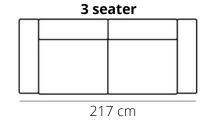
ELEMENTS





2 seater





STITCHING



double needle stitching

LEGS



MA chrome

HEIGHT: 97 cm DEPTH: 90 cm SEAT DEPTH: 52 cm **SEAT HEIGHT: 48 cm ARM HEIGHT: 61 cm**

PRODUCT INFO

FRAME

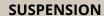


beechwood



chipboard

FILLING











fibre wool

(3cm)









