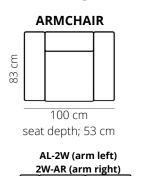
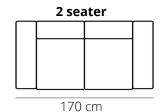
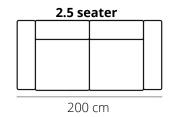
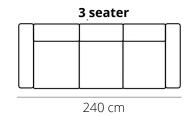


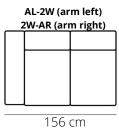
ELEMENTS

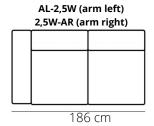


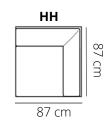


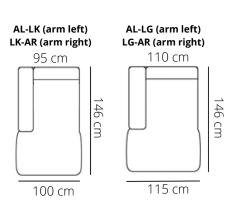


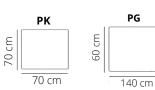












STITCHING

HEIGHT: 74 cm DEPTH: 85 cm **SEAT DEPTH: 58 cm SEAT HEIGHT: 43 cm** ARM HEIGHT: 69 cm

PRODUCT INFO

FRAME





pine wood

plywood







feathers mixed with foam HR 23 siliconized fibre

LEGS

flat seam





NBE alu

SEAT







SUSPENSION

